RT2A00M

COMPOSITE TRANSISTOR FOR LOW FREQUENCY AMPLIFY APPLICATION SILICON PNP EPITAXIAL TYPE

DESCRIPTION

RT2A00M is a composite transistor built with two 2SA1602A chips in SC-88 package.

FEATURE

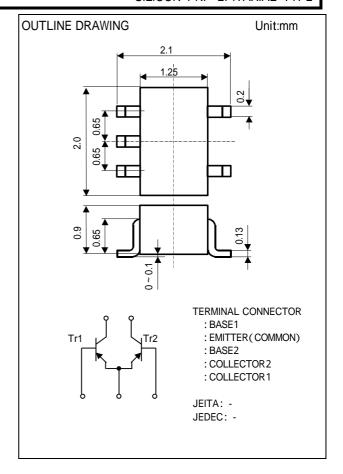
Silicon pnp epitaxial type

Each transistor elements are independent.

Mini package for easy mounting

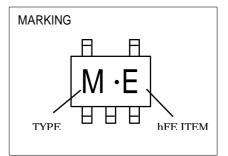
APPLICATION

For low frequency amplify application



MAXIMUM RATINGS (Ta=25)(Tr1, Tr2)

Symbol	Parameter	Ratings	Unit
V _{CBO}	Collector to Base voltage	-60	٧
V _{EBO}	Emitter to Base voltage	-6	V
V _{CEO}	Collector to Emitter voltage	-50	V
I _c	Collector current	-200	mA
P _C	Collector dissipation (Total Ta=25)	150	mW
Tj	Junction temperature	+ 125	
T _{stg}	Storage temperature	-55 ~ + 125	



RT2A00M

COMPOSITE TRANSISTOR FOR LOW FREQUENCY AMPLIFY APPLICATION SILICON PNP EPITAXIAL TYPE

ELECTRICAL CHARACTERISTICS (Ta=25)(Trt, Tr2)

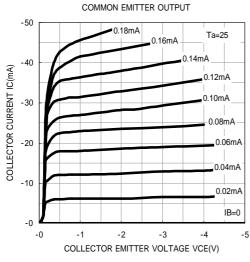
Symbol	Parameter	Test conditions	Limits			11-14
			Min	Тур	Max	Unit
$V_{(BR)CEO}$	Collector to Emitter break down voltage	I _C =-100 μ A , R _{BE} =	-50	-	-	V
I _{CBO}	Collector cut off current	V _{CB} =-60V , I _E =0mA	-	-	-0.1	μА
I _{EBO}	Emitter cut off current	V _{EB} =-6V , I _C =0mA	-	-	-0.1	μА
h _{FE} *	DC forward current gain	V _{CE} =-6V , I _C =-1mA	150	-	800	-
h _{FE}	DC forward current gain	V _{CE} =-6V , I _C =-0.1mA	90	-	-	-
$V_{CE(sat)}$	Collector to Emitter saturation voltage	I _C =-100mA , I _B =-10mA	-	-	-0.3	V
f _T	Gain band width product	V _{CE} =-6V , I _E =10mA	-	200	-	MHz
Cob	Collector output capacitance	V _{CB} =-6V , I _E =0mA , f=1MHz	-	4.0	-	pF
NF	Noise figure	V _{CE} =-6V , I _E =0.3mA , f=100Hz , R _G =10k	-	-	20	dB

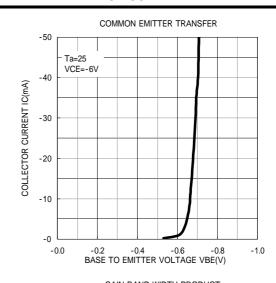
^{*:} It shows h_{FE} classification in right table.

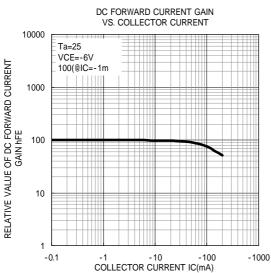
ITEM	Е	F
hFE	150 ~ 300	250 ~ 500
MARKING	M• E	M• F

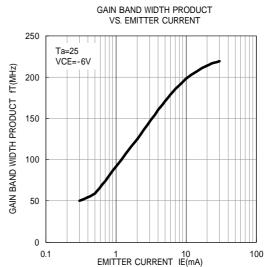
RT2A00M

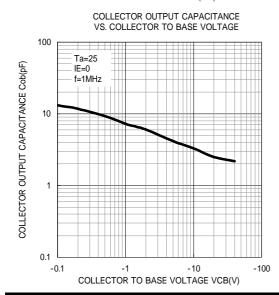
COMPOSITE TRANSISTOR FOR LOW FREQUENCY AMPLIFY APPLICATION SILICON PNP EPITAXIAL TYPE













Marketing division, Marketing planning department 6-41 Tsukuba, Isahaya, Nagasaki, 854-0065 Japan

Keep safety first in your circuit designs!

ISAHAYA Electronics Corporation puts the maximum effort into making semiconductor products better and more reliable, but there is always the possibility that trouble may occur with them. Trouble with semiconductors may lead to personal injury, fire or property damage. Remember to give due consideration to safety when making your circuit designs, with appropriate measures such as (1) placement of substitutive, auxiliary, (2) use of non-farmable material or (3) prevention against any malfunction or mishan.

Notes regarding these materials

- These materials are intended as a reference to our customers in the selection of the ISAHAYA products best suited to the customer's application; they don't convey any license under any intellectual property rights, or any other rights, belonging
- Customer's application; they don't convey any license under any intellectual property rights, or any other rights, belonging ISAHAYA or third party.

 ISAHAYA or third party.

 ISAHAYA Electronics Corporation assumes no responsibility for any damage, or infringement of any third party's rights, originating in the use of any product data, diagrams, charts or circuit application examples contained in these materials.

 All information contained in these materials, including product data, diagrams and charts, represent information on products at the time of publication of these materials, and are subject to change by ISAHAYA Electronics Corporation without notice due to product improvements or other reasons. It is therefore recommended that customers contact ISAHAYA Electronics Corporation or an authorized ISAHAYA products distributor for the latest product information before purchasing product listed
- ISAHAYA Electronics Corporation products are not designed or manufactured for use in a device or system that is used under circumstances in which human life is potentially at stake. Please contact ISAHAYA electronics corporation or an authorized ISAHAYA products distributor when considering the use of a product contained herein for any specific purposes, such as apparatus or systems for transportation, vehicular, medical, aerospace, nuclear, or undersea repeater use.

 The prior written approval of ISAHAYA Electronics Corporation is necessary to reprint or reproduce in whole or in part these
- If these products or technologies are subject to the Japanese export control restrictions, they must be exported under a license from the Japanese government and cannot be imported into a country other than the approved destination. Any diversion or re-export contrary to the export control laws and regulations of Japan and/or the country of destination is prohibited.

 •Please contact ISAHAYA Electronics Corporation or authorized ISAHAYA products distributor for further details on these
- materials or the products contained therein.